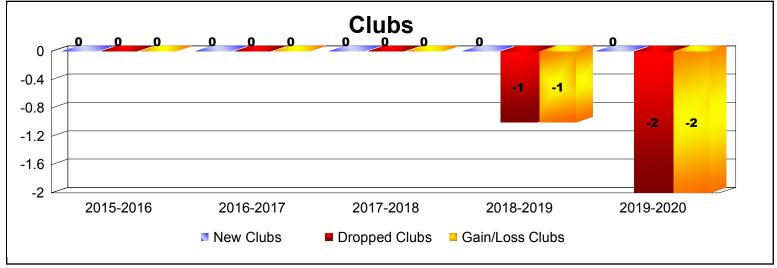
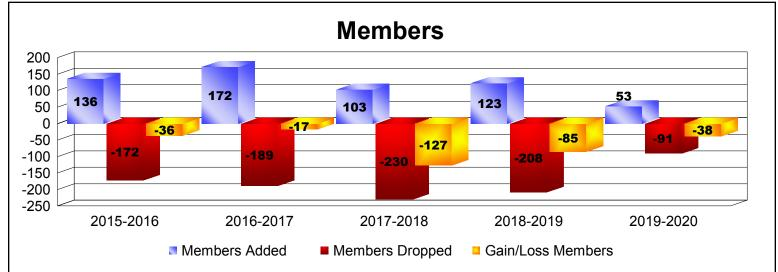
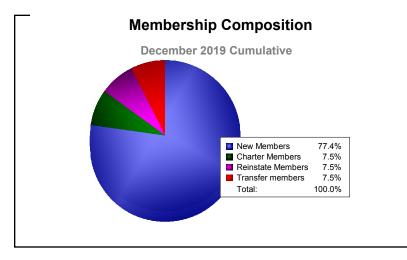
District 101 O

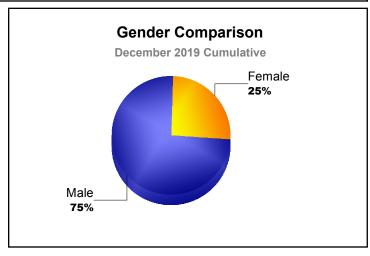
As of December 2019 Cumulative

Year	New Clubs	Dropped Clubs	Gain/ Loss Clubs	New Members	Charter Members	Reinstate Members	Transfer Members	Total Member Added	Total Members Dropped	Gain/ Loss Members
2015-2016	0	0	0	118	2	6	10	136	-172	-36
2016-2017	0	0	0	136	9	3	24	172	-189	-17
2017-2018	0	0	0	85	0	7	11	103	-230	-127
2018-2019	0	-1	-1	97	3	4	19	123	-208	-85
2019-2020	0	-2	-2	41	4	4	4	53	-91	-38
Average	0	-1	-1	95	4	5	14	117	-178	-61









MBR0065 Page 1 of 1 1/6/2020 4:35:00AM